

GMT MONTHLY MEMBERSHIP PROGRESS REPORT

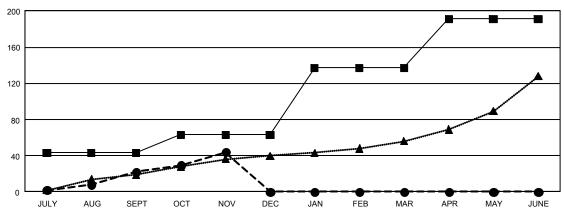
GAT Constitutional Area 3

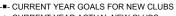
Results as of: 11/30/2023

REPORT DOES NOT INCLUDE CLUBS IN UNDISTRICTED AREAS.

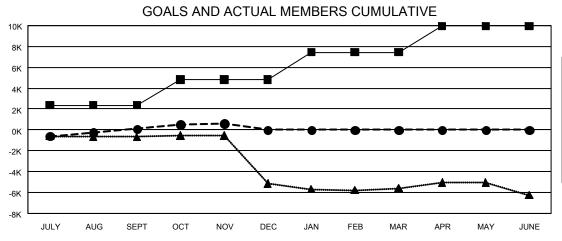
Clubs				Members				
RESULTS FOR 2023-2024				RESULTS FOR 2023-2024				
QUARTER	NEW CLUB GOAL	NEW CLUBS	DROPPED CLUBS	QUARTER	MEMBER GROWTH NET GOAL	MEMBER GROWTH ACTUAL	DROPPED MEMBERS ACTUAL (including transfers)	
JULY/AUG/SEPT	43	22	38	JULY/AUG/SEPT	2,374	3,655	3,166	
OCT/NOV/DEC	20	22	6	OCT/NOV/DEC	2,454	2,573	1,901	
JAN/FEB/MAR	74	0	0	JAN/FEB/MAR	2,609	0	0	
APR/MAY/JUNE	54	0	0	APR/MAY/JUNE	2,519	0	0	

GOALS AND ACTUAL NEW CLUBS CUMULATIVE





-•- CURRENT YEAR ACTUAL NEW CLUBS
-•- LAST YEAR ACTUAL NEW CLUBS



	MEMBER	GROWTH	NET	GOAL
•-	MEMBER	GROWTH	ACT	UAL

---- LAST YEAR MEMBERSHIP ACTUAL

DROPPED CLUBS: 44		1,512 CLUBS OF 4,285 ADDED 1 OR	GENDER DISTRIBUTION		
		MORE NEW MEMBERS	MALE	48,381 (47.04%)	
			FEMALE	54,416 (52.91%)	
DROPPED MEMBERS					
DECEASED	311	CLICK HERE FOR CUMULATIVE	TOTAL FAMILY U	NIT MEMBERS	39,091
CLUB CANCELLED	259	MEMBERSHIP DATA			
OTHER	4,496		FAMILY MEMBER	S PAYING HALF	21,786
TOTAL	5,066		Bolo		